

PROPERTY SUMMARY

FOR SALE // 227 MAIN STREET, NORWALK CT



NOI:

PROPERTY DESCRIPTION

For sale fully leased mixed use property on Main Street in Norwalk! 4 - one bedroom apartments and 2 retail stores. Building was renovated in 2017. Lots of upside with apartments having below market rent.

PROPERTY HIGHLIGHTS

- .10 Acres
- 4 One Bedroom Apartments (Under Market Rent)
- 2 Retail Units
- Renovated in 2017
- Electric Heat in Apartments
- Gas in Commercial Units
- Taxes \$18,000 (Includes Garbage)
- Insurance \$7500
- Water \$1500 (Restaurant pays portion)

OFFERING SUMMARY Sale Price: \$1,300,000 Number of Units: 6 Building Size: 4,536 SF

DEMOGRAPHICS	0.25 MILES	0.5 MILES	1 MILE
Total Households	570	2,187	7,062
Total Population	1,307	4,784	15,131
Average HH Income	\$103,416	\$103,142	\$105,297




JOE DIMYAN Broker 203.313.3920 jdimyan@towercorp.com \$90,000.00



ADDITIONAL PHOTOS

FOR SALE // 227 MAIN STREET, NORWALK CT





JOE DIMYAN Broker 203.313.3920 jdimyan@towercorp.com

Tower Realty Corporation • P.O. Box 5242 • Brookfield, CT 06804 • 203.775.5000 • towercorp.com



ADDITIONAL PHOTOS

FOR SALE // 227 MAIN STREET, NORWALK CT







JOE DIMYAN Broker 203.313.3920 jdimyan@towercorp.com

Tower Realty Corporation • P.O. Box 5242 • Brookfield, CT 06804 • 203.775.5000 • towercorp.com





FOR SALE // 227 MAIN STREET, NORWALK CT

227 Main Street, Norwalk CT

4,536 Sq Ft

.10 Acre

Income

4 – One Bedrooms - \$1,250 Monthly Each Apartment (Below Market)
Jewelry Store - \$2,000 Per Month Gross (5 Year Lease)
Restaurant - \$3,000 Per Month Gross (5 Year Lease)

Monthly Income: \$10,000

Yearly Income: \$120,000

Expenses

Taxes: \$18,000 Insurance: \$7500

Water: \$1500

Snow: \$1,000 (No lawn)

Misc: \$2,000

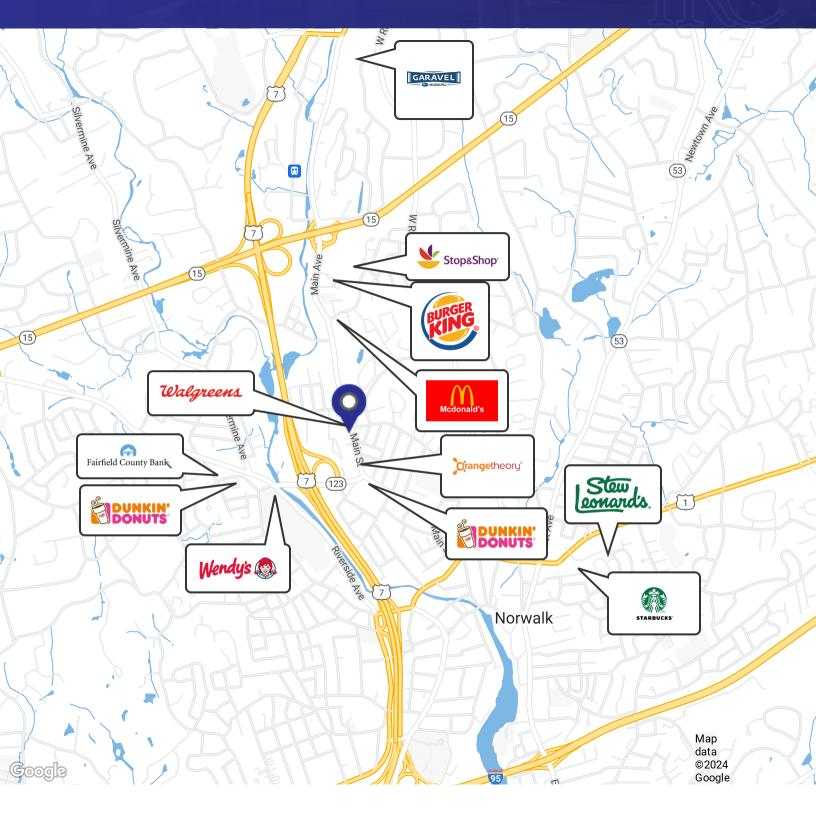
NOI: \$90,000





LOCATION MAP

FOR SALE // 227 MAIN STREET, NORWALK CT

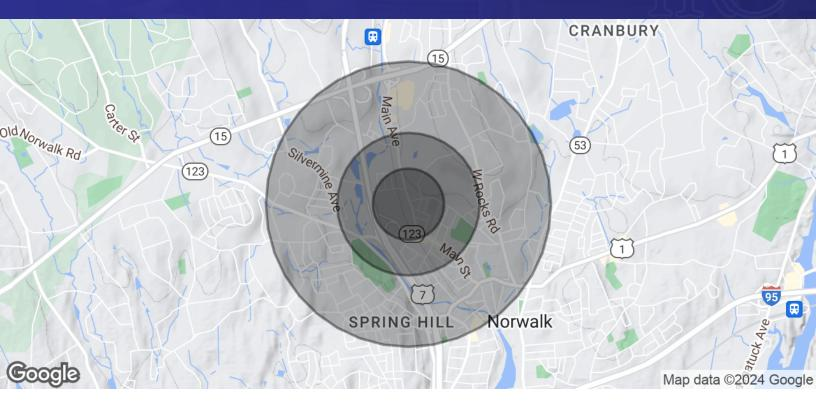




TOWER REALTY CORPORATION

DEMOGRAPHICS MAP & REPORT

FOR SALE // 227 MAIN STREET, NORWALK CT



POPULATION	0.25 MILES	0.5 MILES	1 MILE
Total Population	1,307	4,784	15,131
Average Age	36.5	38.9	40.7
Average Age (Male)	34.0	36.6	39.5
Average Age (Female)	37.6	40.3	41.4

HOUSEHOLDS & INCOME	0.25 MILES	0.5 MILES	1 MILE
Total Households	570	2,187	7,062
# of Persons per HH	2.3	2.2	2.1
Average HH Income	\$103,416	\$103,142	\$105,297
Average House Value	\$341,438	\$343,788	\$357,200

* Demographic data derived from 2020 ACS - US Census



JOE DIMYAN Broker

203.313.3920 jdimyan@towercorp.com